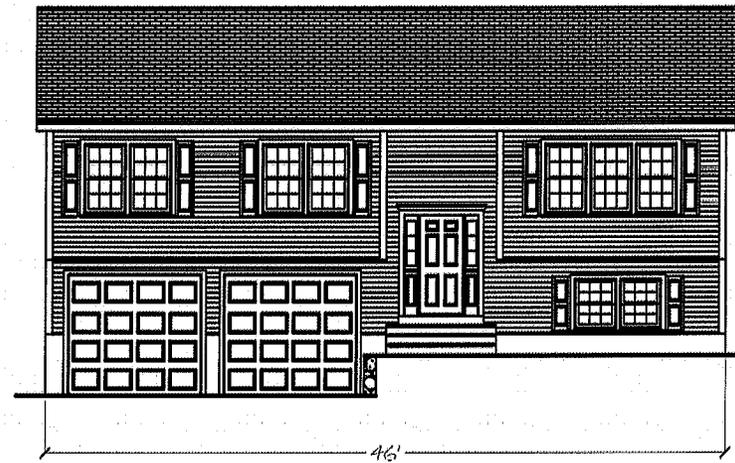
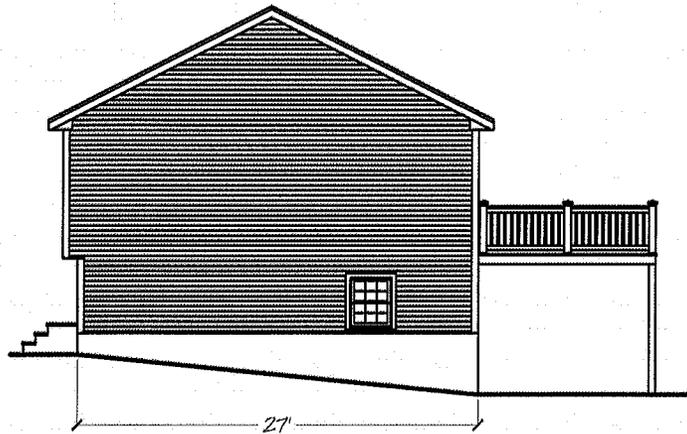



Left Elevation



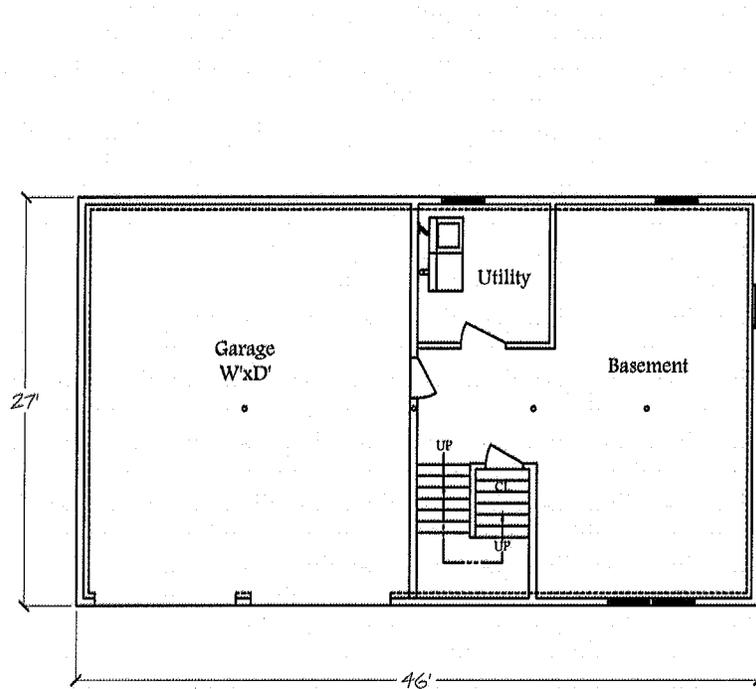
Front Elevation



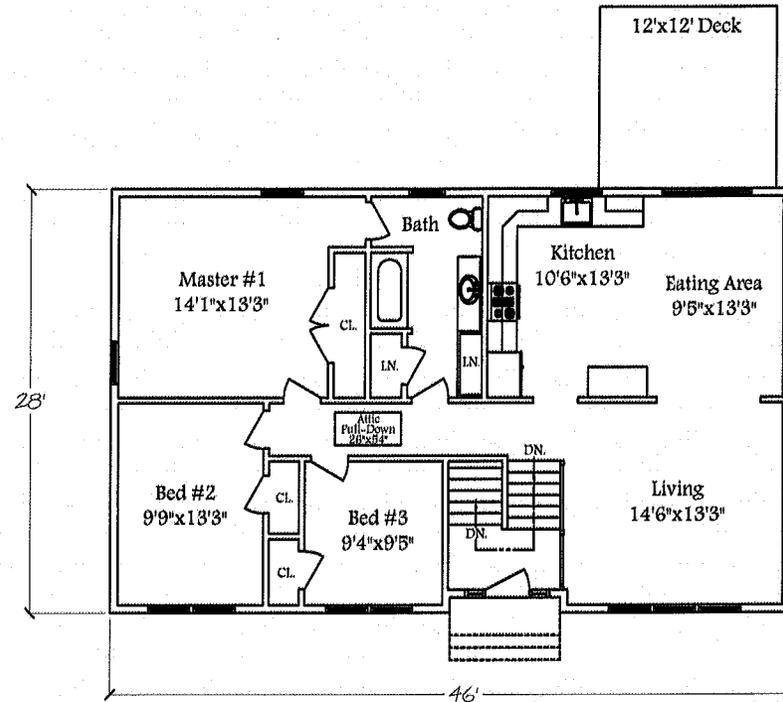
Right Elevation



Rear Elevation



Basement Layout



1st Floor Layout

FEATURES	SQUARE FOOTAGE	CONSTRUCTION						
Garage: 2 car grade	Total Finished: 1280 Sq.Ft.	Foundation: Basement						
Bedrooms: 3	Basement Finished: TBD	Exterior Walls: 2x6						
Number of Baths: <table border="1" style="display: inline-table; vertical-align: middle;"><tr><td>Full</td><td>1/2</td><td>3/4</td></tr><tr><td>1</td><td>0</td><td>0</td></tr></table>	Full	1/2	3/4	1	0	0	1st Level Finished: 1280 Sq.Ft.	Basement Ceiling Height: 8'
Full	1/2	3/4						
1	0	0						
	Attic Access Type: Pulldown	1st Floor Ceiling Height: 8'						