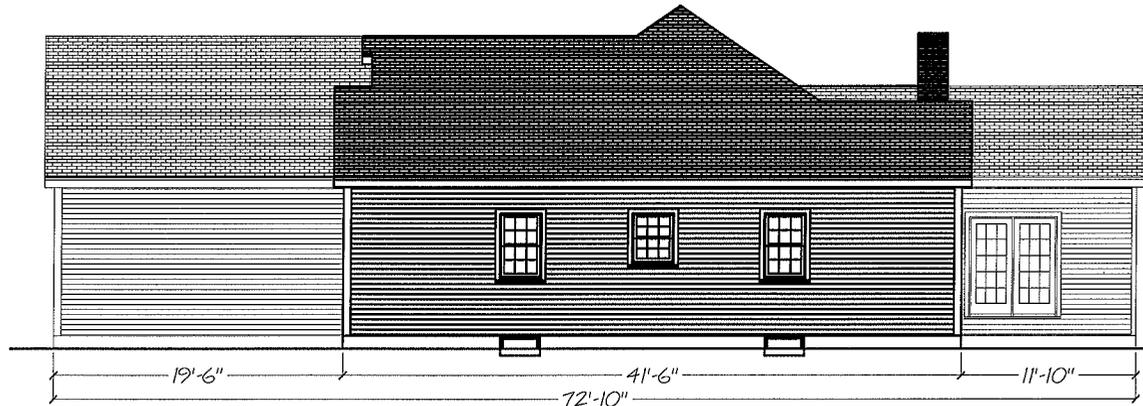


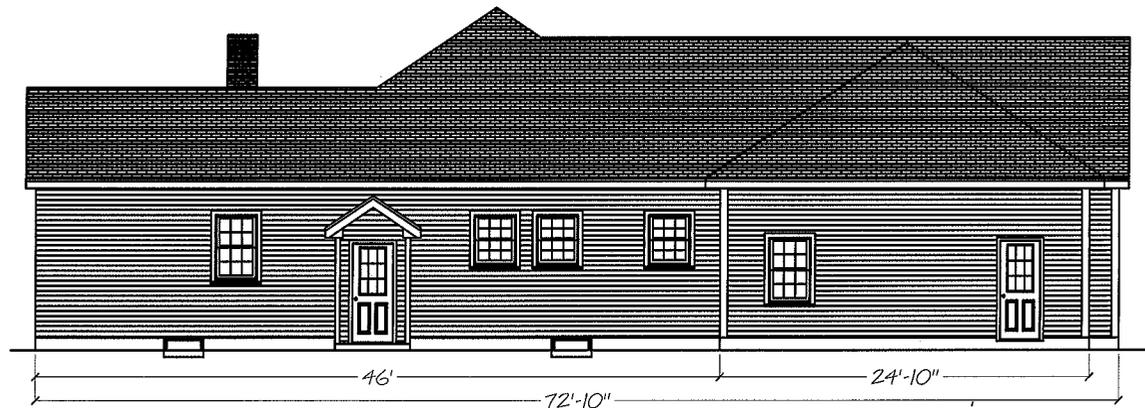
Front Elevation



Rear Elevation



Right Elevation

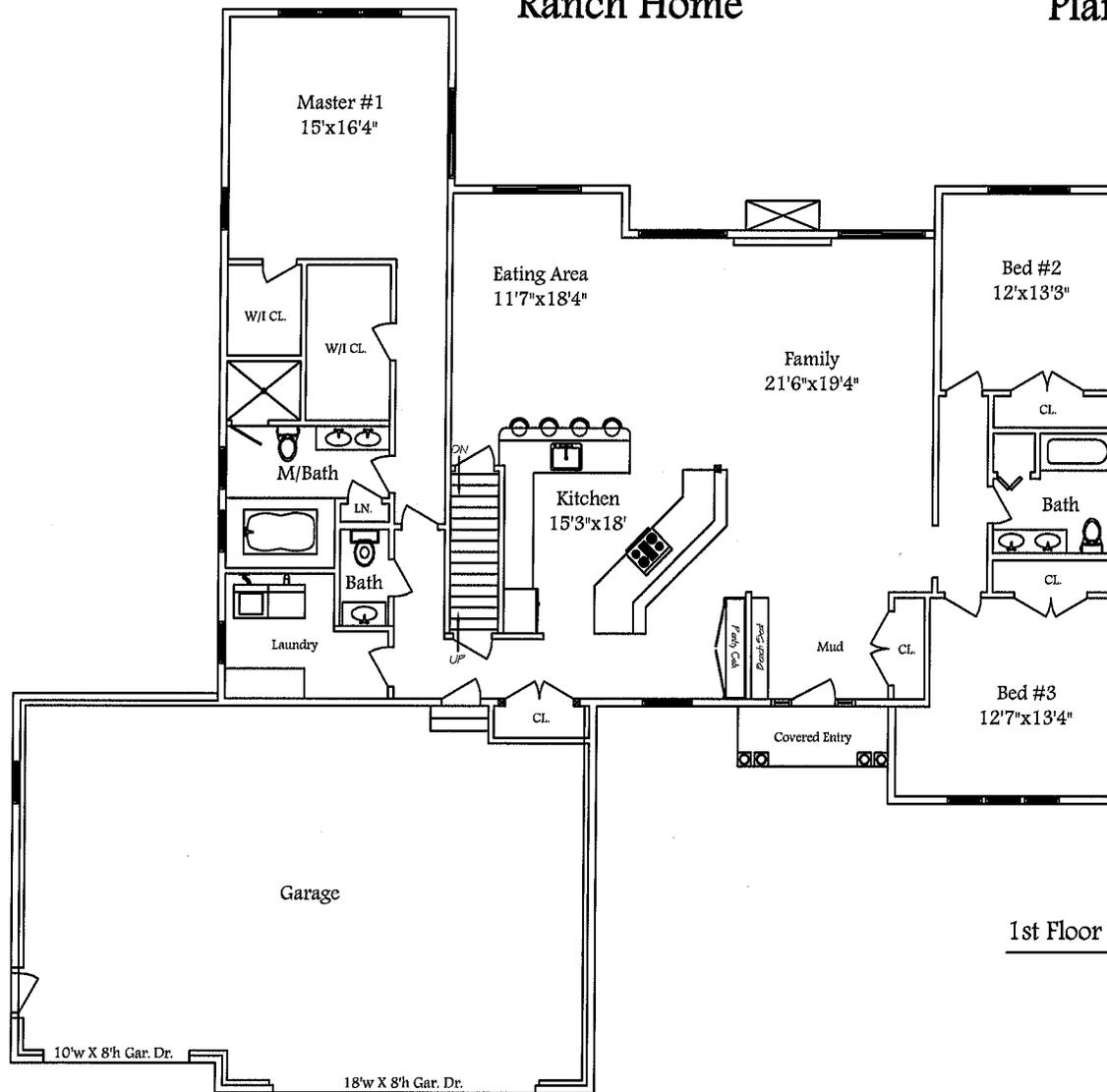


Left Elevation

KDK
DESIGN

Ranch Home

Plan # RAN41X62B3GF3A



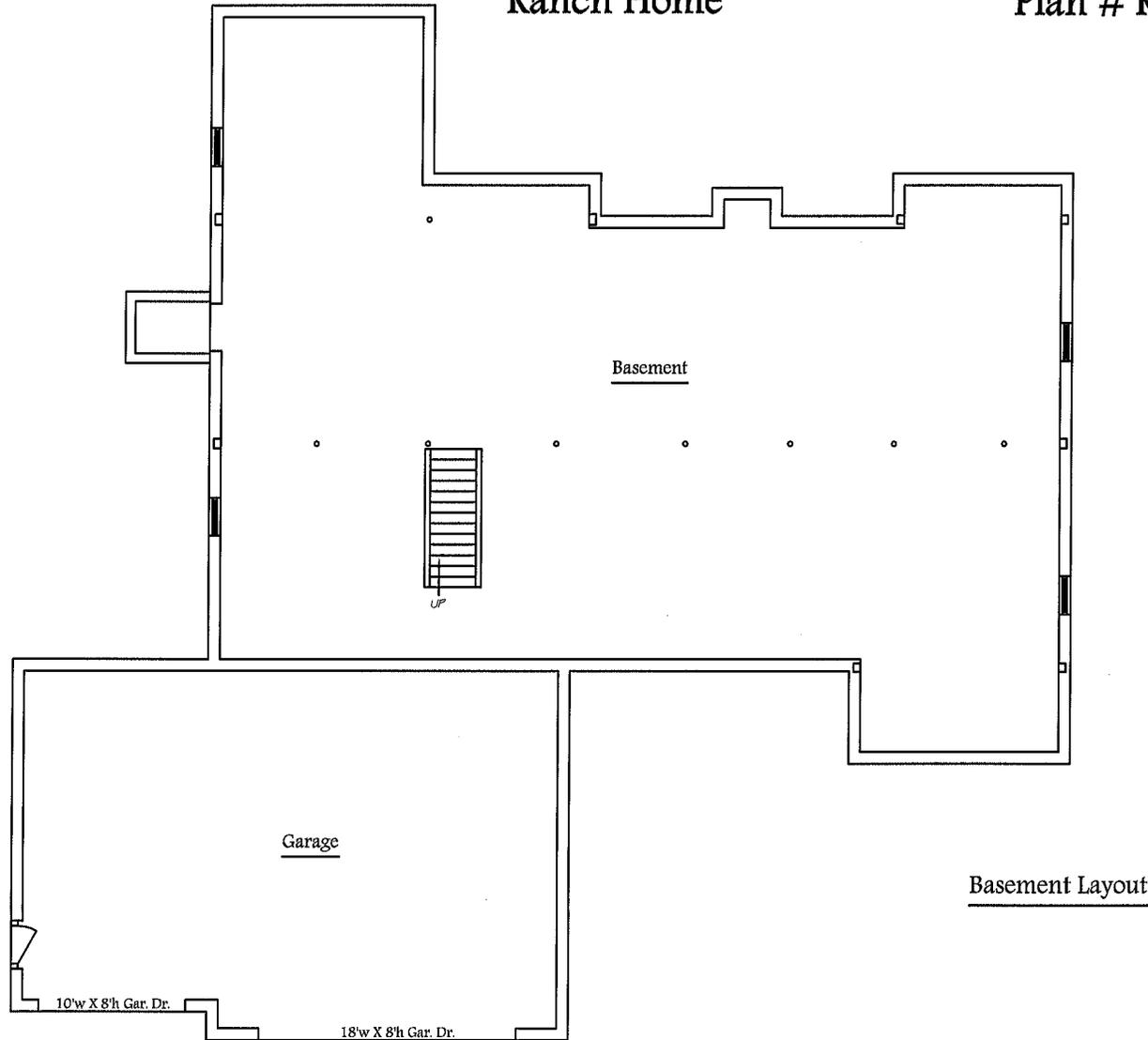
1st Floor Layout

FEATURES	SQUARE FOOTAGE	CONSTRUCTION						
Garage: 3 car Bedrooms: 3 Number of Baths: <table border="0" style="display: inline-table; vertical-align: middle;"> <tr> <td>Full</td> <td>1/2</td> <td>3/4</td> </tr> <tr> <td>2</td> <td>1</td> <td>0</td> </tr> </table>	Full	1/2	3/4	2	1	0	Total Finished: 2400 Sq.Ft. Attic Access Type: Walk up	Foundation: Basement Exterior Walls: 2x6 1st Floor Ceiling Height: 9'
Full	1/2	3/4						
2	1	0						

Tel. 978-375-2890

NOTE: ROOM DIMENSIONS ARE FOR REFERENCE ONLY.

www.kdkdesignstore.biz



FEATURES	SQUARE FOOTAGE	CONSTRUCTION						
Garage: 3 car Bedrooms: 3 Number of Baths: <table border="0" style="display: inline-table; vertical-align: middle;"> <tr> <td style="padding-right: 10px;">Full</td> <td style="padding-right: 10px;">1/2</td> <td>3/4</td> </tr> <tr> <td style="padding-right: 10px;">2</td> <td style="padding-right: 10px;">1</td> <td>0</td> </tr> </table>	Full	1/2	3/4	2	1	0	Total Finished: 2400 Sq.Ft. Attic Access Type: Walk up	Foundation: Basement Exterior Walls: 2x6 1st Floor Ceiling Height: 9'
Full	1/2	3/4						
2	1	0						