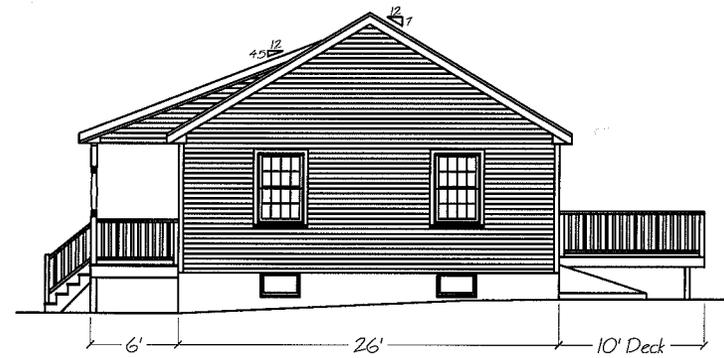




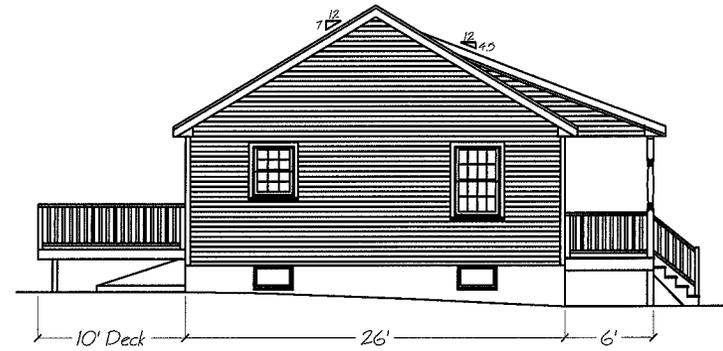
Front Elevation



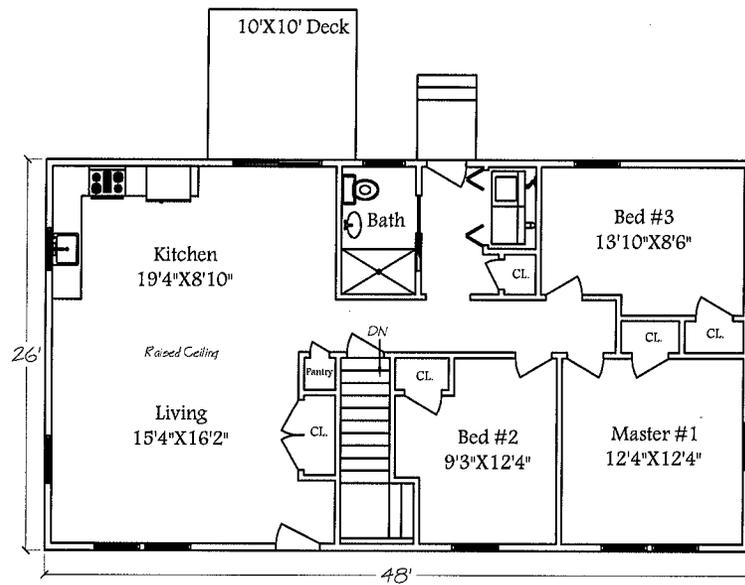
Right Elevation



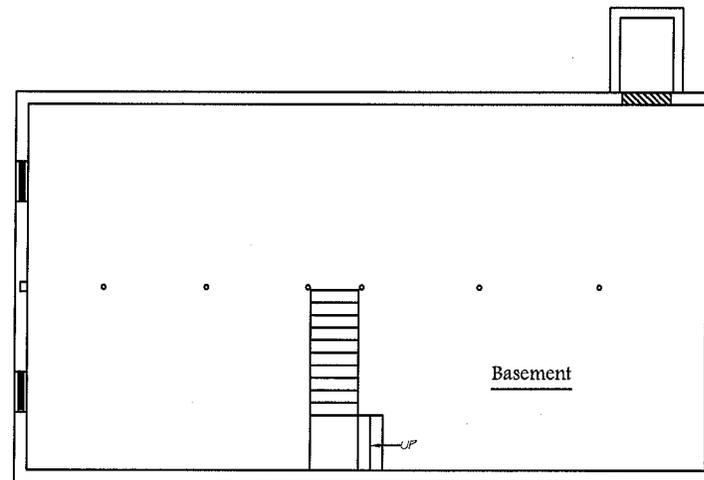
Rear Elevation



Left Elevation



1st Floor Layout



Basement Layout

FEATURES	SQUARE FOOTAGE	CONSTRUCTION						
Garage: None	Total Finished: 1248 Sq.Ft.	Foundation: Basement						
Bedrooms: 3	Attic Access Type: Pull down	Exterior Walls: 2x6						
Number of Baths: <table border="0" style="display: inline-table; vertical-align: middle;"> <tr> <td>Full</td> <td>1/2</td> <td>3/4</td> </tr> <tr> <td>0</td> <td>0</td> <td>1</td> </tr> </table>	Full	1/2	3/4	0	0	1		1st Floor Ceiling Height: 8'
Full	1/2	3/4						
0	0	1						